



2020 National Household Survey

Key Findings | Individual and Community Preparedness Division



FEMA

FEMA National Household Survey (NHS)

Six NHS hazard oversample regions	
	Tornado
	Flood
	Hurricane
	Wildfire
	Earthquake
	Urban Event

- The NHS assesses how the **culture of personal disaster preparedness and resilience** has changed over time in the United States.
- FEMA has conducted this survey **annually since 2013**.
- Data from the NHS is collected using an English and Spanish **telephone interview survey**.
- Individuals whose primary phone number is associated with a landline or cellular phone are **randomly selected** to take the survey.
- All respondents (n=5,020) answer the same set of NHS core questions.
 - Respondents living in areas prone to one of the six hazard-specific oversample regions (n=3,008) answer additional preparedness questions relevant to their given hazard.



FEMA



Strategic Plan

Helping People. Together.

FEMA Mission: **Helping people before, during, and after disasters.**



Objective 1.3 Help People Prepare for Disasters

Increase the percentage of people who have taken preparedness actions

62%
in 2019

↑ **68%**

of adults have pursued three or more of the six basic preparedness actions.

Increase the percentage of people with savings set aside for an emergency

69%
in 2019

↓ **68%**

of adults have set aside some money for an emergency.



FEMA

Key Takeaways from the 2020 NHS on the Culture of Preparedness



Tidal Wave of Culture Change

The majority of the U.S. population continues to invest time in disaster preparation activities. Additionally, positive shifts in an individual's intentionality to prepare presents important opportunities to influence and support individuals who want to create or maintain a more active preparedness posture.



Influencers are Defined and Remain Effective

Preparedness influencers continue to work independently as effective predictors of preparedness behaviors. Specifically, awareness, experience, and efficacy, have meaningful and measurable impacts on preparedness behavior.



Preparedness Actions Cluster Together

Engaging with one type of preparedness action is associated with engaging in others. By encouraging individuals to take one action, there is an expectation that they will engage in others as well.



Customization is Key

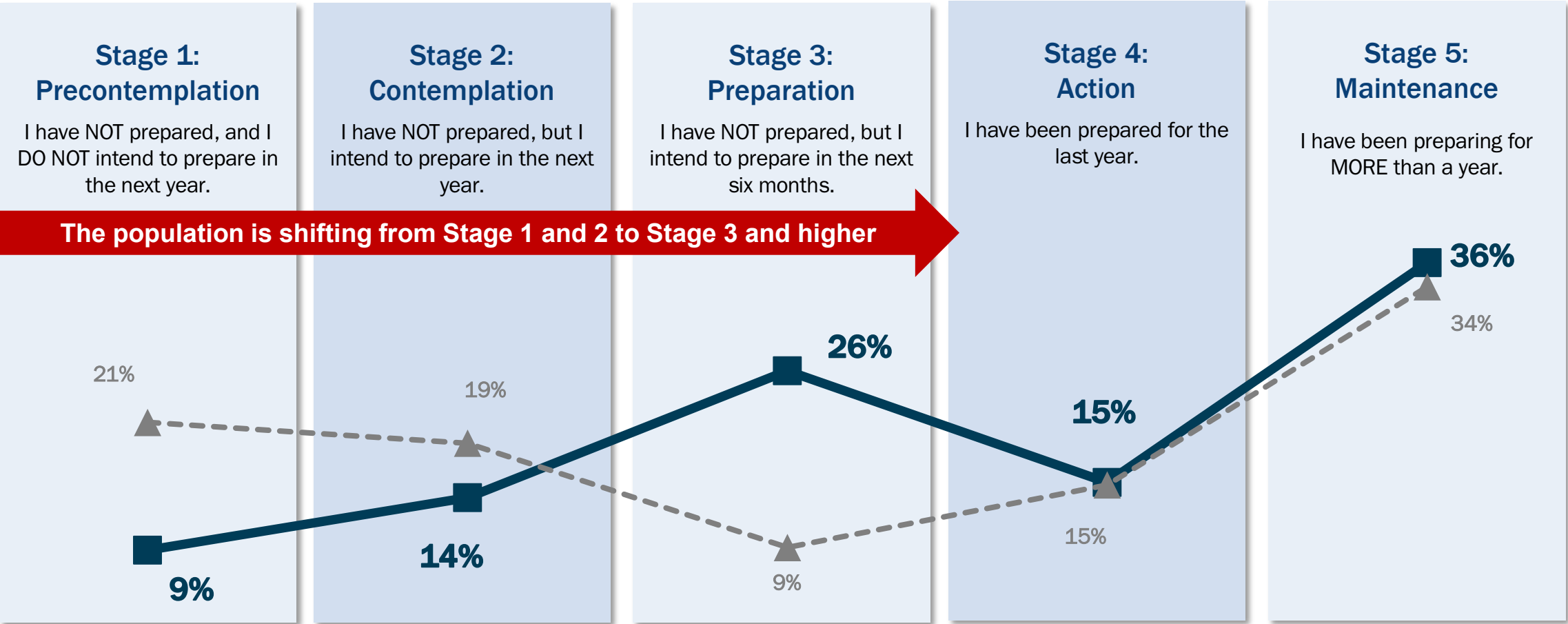
Preparedness varies based on a variety of factors such as the stage of change or hazard. The result is that by understanding who and where, we can create relevant messages for the public that may have a greater success rate.

The approach to changing preparedness culture should be customized by an individual's stage of readiness to take action as opposed to any socio-demographic differences.



FEMA






Measuring Preparedness Behavior Change



FEMA

■ 2020 Estimate ▲ 2013 Estimate


Preparedness Personas – Stages of Change

Stage	Amal Precontemplation stage	Brittany Contemplation stage	Lisette Preparation stage	Riley Action stage	Trevor Maintenance stage
Who Are They?	 <ul style="list-style-type: none"> • High income (over \$240K annually) • Has fewer, if any, children • No disaster experience • Low preparedness efficacy • Has not taken any preparedness actions 	 <ul style="list-style-type: none"> • Female • Under 29 • Has a disability • Does not have money set aside • Has taken few, if any, preparedness actions • No disaster experience • Low preparedness efficacy 	 <ul style="list-style-type: none"> • Hispanic • Female • Under 29 • No money set aside, but has insurance • May have access or functional needs • Does not have emergency supplies • No disaster experience 	 <ul style="list-style-type: none"> • Under 29 • Lives in a high-risk area • Has started taken multiple preparedness actions • No disaster experience • Low preparedness efficacy 	 <ul style="list-style-type: none"> • Has children • Has set money aside and has insurance • Has disaster experience • Has taken many preparedness actions • High preparedness efficacy
Let's Talk!	<p><i>"Everyone can be impacted by a disaster or emergency...even you."</i></p>	<p><i>"Join the growing national culture of preparedness by attending a meeting or a drill, you can learn important information and skills."</i></p>	<p><i>"Everyone can take basic preparedness actions. These actions will make a difference both during and after an emergency."</i></p>	<p><i>"Taking more preparedness actions leads to having more confidence in your overall state of preparedness."</i></p>	<p><i>"Preparedness champions can help others become more prepared. Spread the word!"</i></p>



FEMA

Key Influencers to Hazard Preparedness

Influence	 Awareness of Information	 Experience with Disasters	 Preparedness Efficacy	 Risk Perception
Survey Findings	47% have read, seen, or heard information in the past six months about how to get better prepared for a disaster.	47% have personal or familial experience with the impacts of a disaster.	47% believe that preparing can help in a disaster AND are confident in their abilities to prepare.	98% acknowledge that the occurrence of at least one disaster type could impact where they live.
Why is this important 	Awareness seems to be strongly correlated with engagement with other preparedness behaviors .	Experiencing a disaster seems to be a motivating factor for individuals to become more prepared and sustain preparedness actions over time .	Efficacy is correlated with preparedness behaviors . Increasing efficacy will support an individual's confidence in their ability to become better prepared.	Most of the respondents acknowledge the inherent risks of a disaster. No differences by socio-demographics or preparedness actions or influencers were observed.



FEMA

Preparedness Personas – Preparedness Influencers

Influence	George Awareness of Information	Nathan Experience with Disasters	Emily Preparedness Efficacy	All of Us Risk Perception
Who Are They?	 <ul style="list-style-type: none"> • 75 years or older • Has taken many preparedness actions • Has disaster experience • High preparedness efficacy 	 <ul style="list-style-type: none"> • Seeks out information on disasters • In Maintenance stage • Has taken multiple preparedness actions 	 <ul style="list-style-type: none"> • Female • From a high-risk area • Has experienced a disaster • In Maintenance stage 	 <ul style="list-style-type: none"> • Nearly all respondents recognized that they are risk
Let's Talk!	<p><i>"Take time to learn about your risks and how to prepare for them. Consider how you will handle multiple hazards at the same time."</i></p>	<p><i>"You can be an example to help others in your community prepare. Share your story."</i></p>	<p><i>"Everyone can take basic preparedness actions that will help during and after a disaster or emergency!"</i></p>	<p><i>"You know there is risk. What are you going to do with that knowledge?"</i></p>



Preparedness Actions

Six basic preparedness actions lay the groundwork for pursuing other actions



Gather supplies to last 3 or more days

81%



Talk with others on getting prepared

48%



Attend a local meeting or training

29%



Seek information on preparedness

65%



Participate in an emergency drill

56%



Make an emergency plan

48%

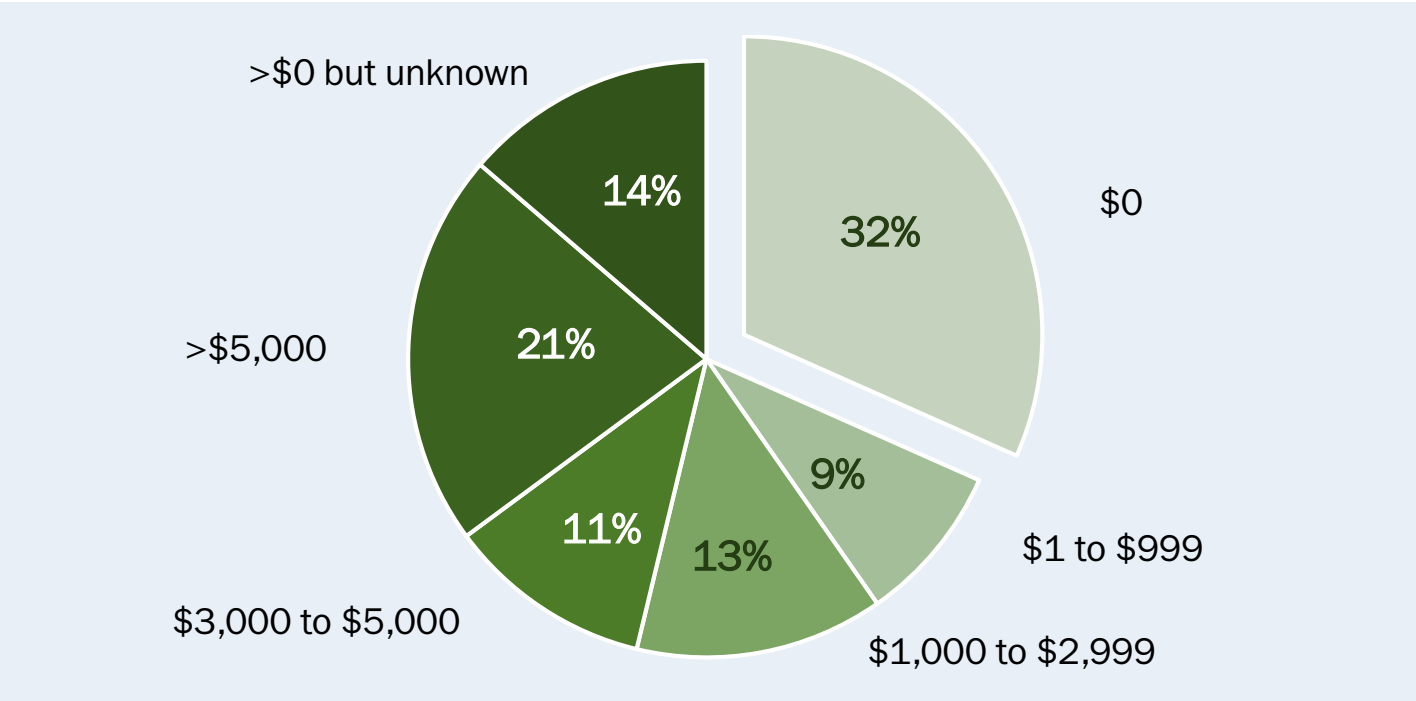
In 2020, **68%** took three or more of these six preparedness actions, and **96%** took at least one of these six actions.



FEMA

Financial Resilience Indicators

68% of adults have set aside money for an emergency



Insuring Property







77% of households have homeowners or renters insurance policies.

22% of households have a flood insurance policy.

Preparedness Actions by Hazard Area

Individuals residing in hurricane areas are more likely to have taken community-based action or have prepared a plan compared to individuals residing in other hazard areas or to the Nation as a whole.

These results focus on preparation for any hazard in general


	 Has Gathered Supplies for 3+ Days	 Has Talked with Others	 Has Attended Local Meeting	 Has Sought Information	 Has Participated in an Emergency Drill	 Has Made an Emergency Plan
Tornado Areas	84%	56%	31%	69%	59%	61%
Flood Areas	79%	43%	27%	63%	53%	39%
Hurricane Areas	82%	63%	34%	76%	57%	67%
Wildfire Areas	86%	60%	35%	74%	64%	52%
Earthquake Areas	83%	54%	33%	66%	63%	53%
Urban Event Areas	75%	44%	24%	62%	50%	39%
Nation	81%	48%	29%	65%	56%	48%



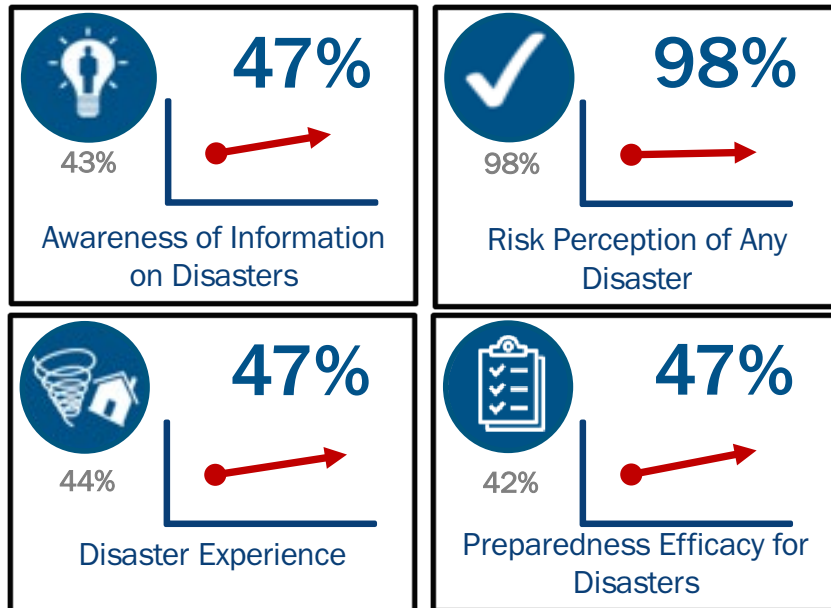
FEMA

National Preparedness Profile

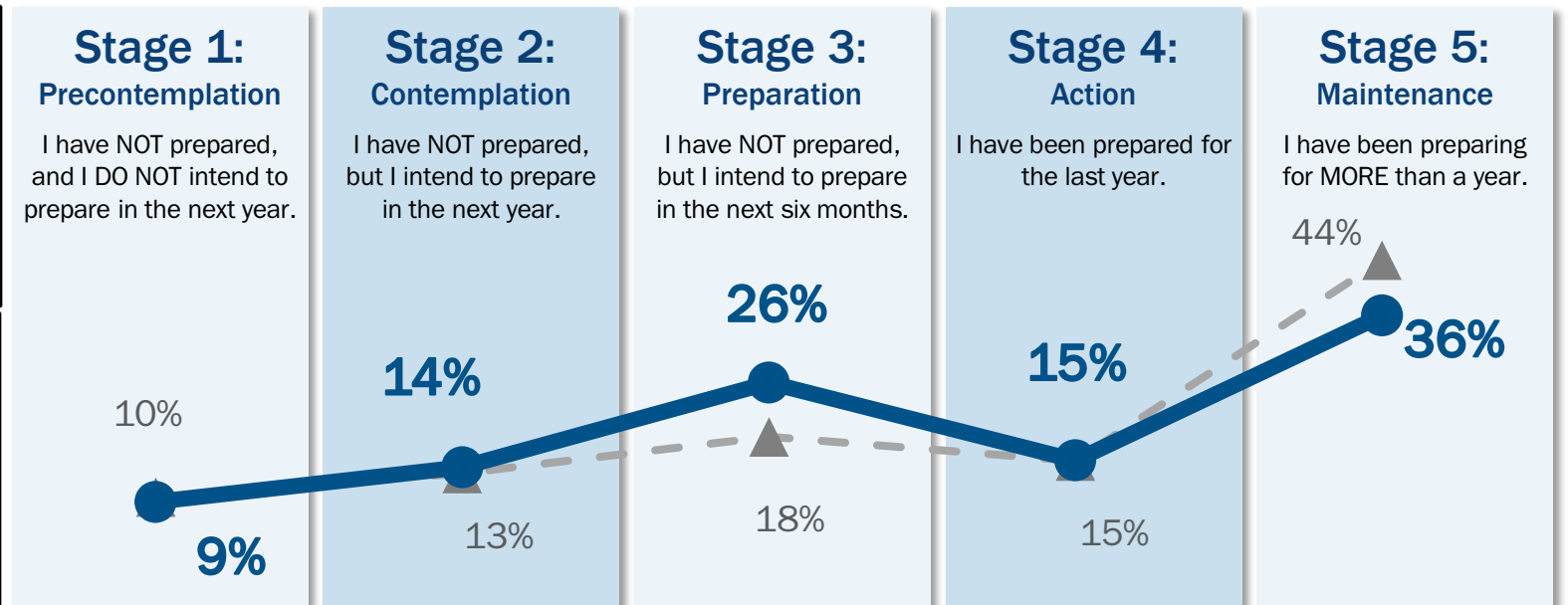
Taking Action to Prepare for a Disaster



Disaster Preparedness Influencers



Perceived Preparedness for a Disaster




Legend: Blue = 2020 NHS; Gray = 2019 NHS

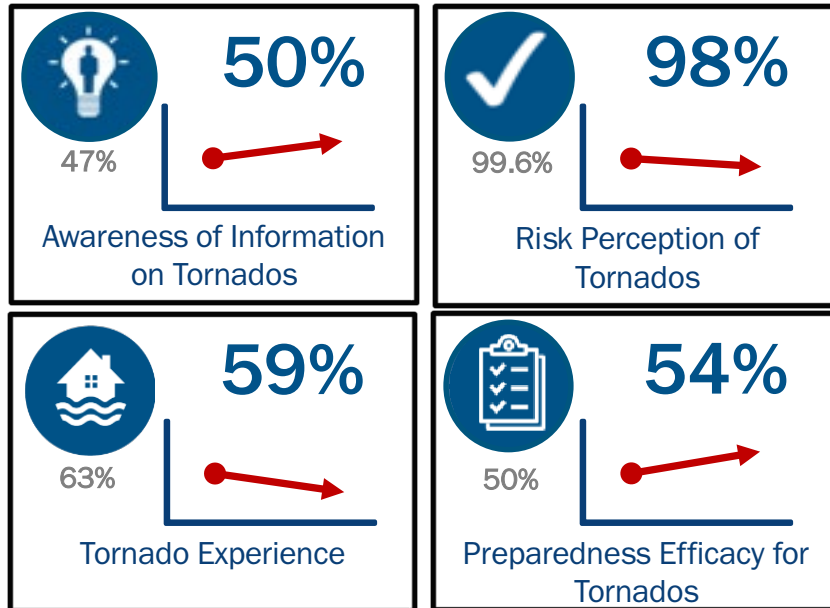


Tornado Preparedness Profile

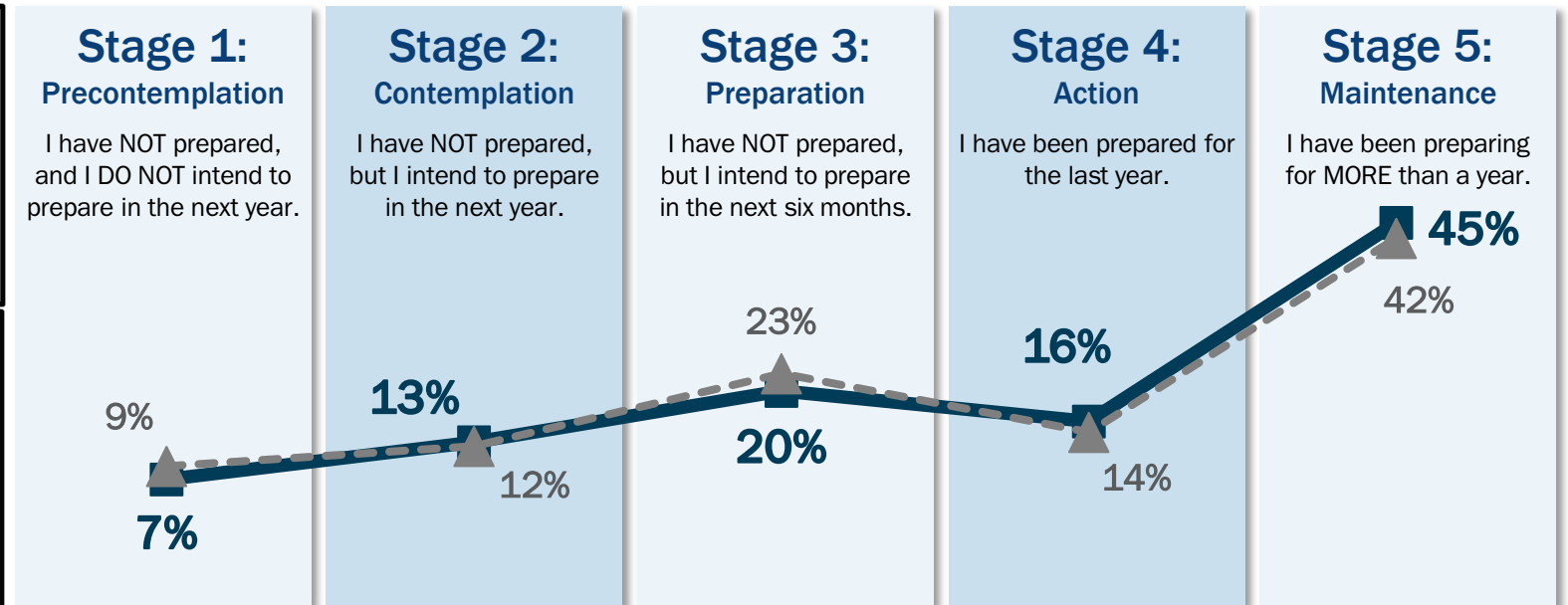
Taking Action to Prepare for a Tornado



Tornado Preparedness Influencers



Perceived Preparedness for a Tornado




Legend: Blue = 2020 NHS; Gray = 2019 NHS

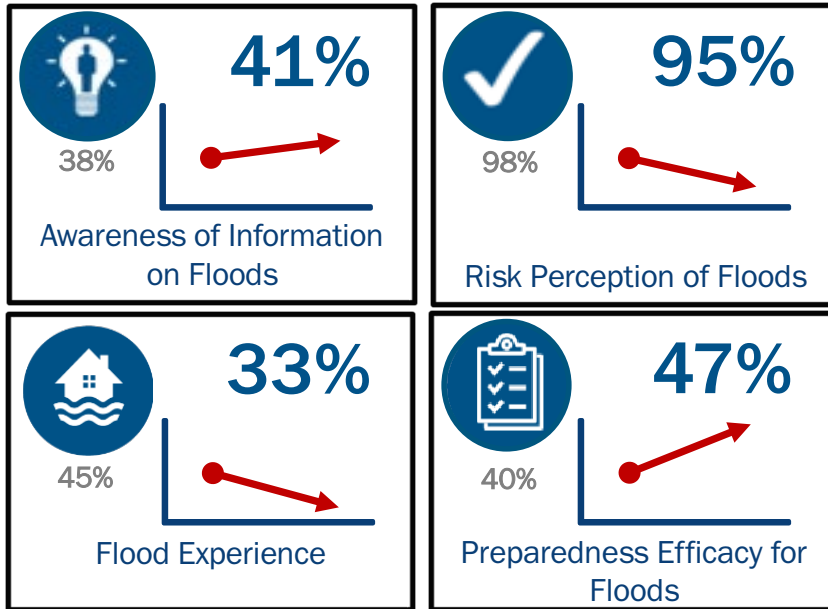


Flood Preparedness Profile

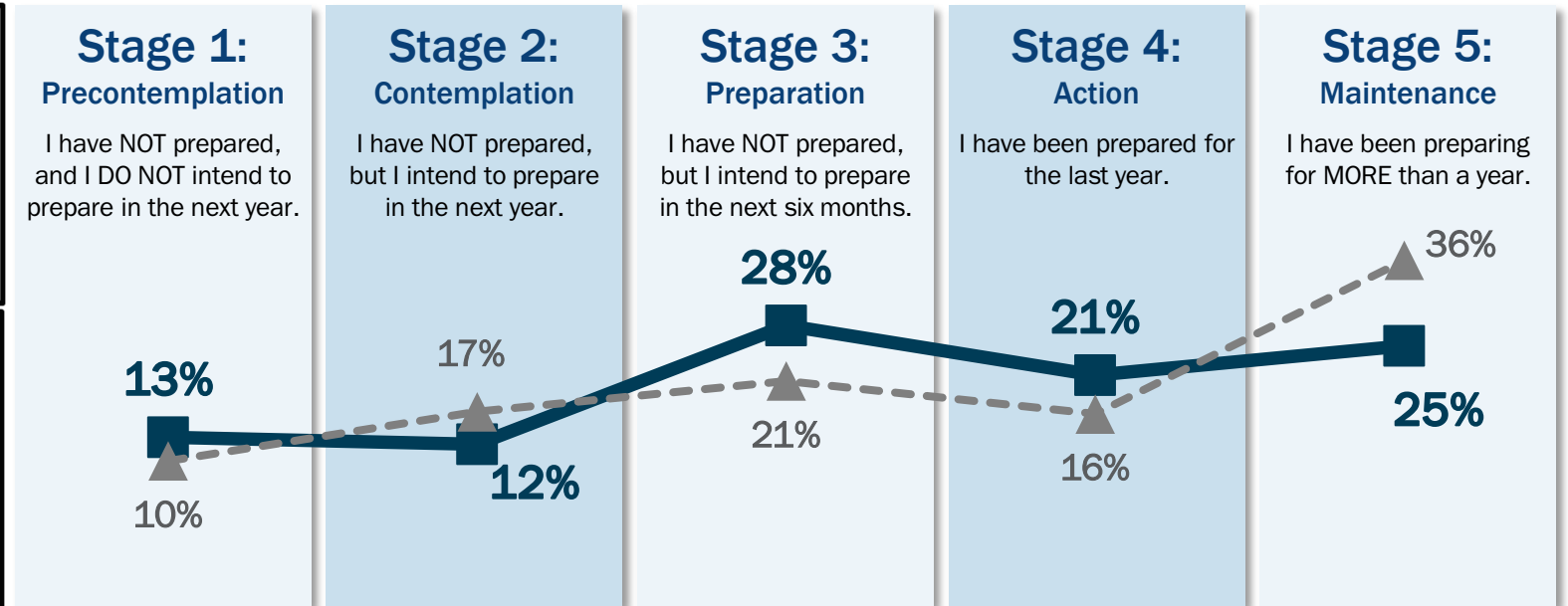
Taking Action to Prepare for a Flood



Flood Preparedness Influencers



Perceived Preparedness for a Flood




Legend: Blue = 2020 NHS; Gray = 2019 NHS

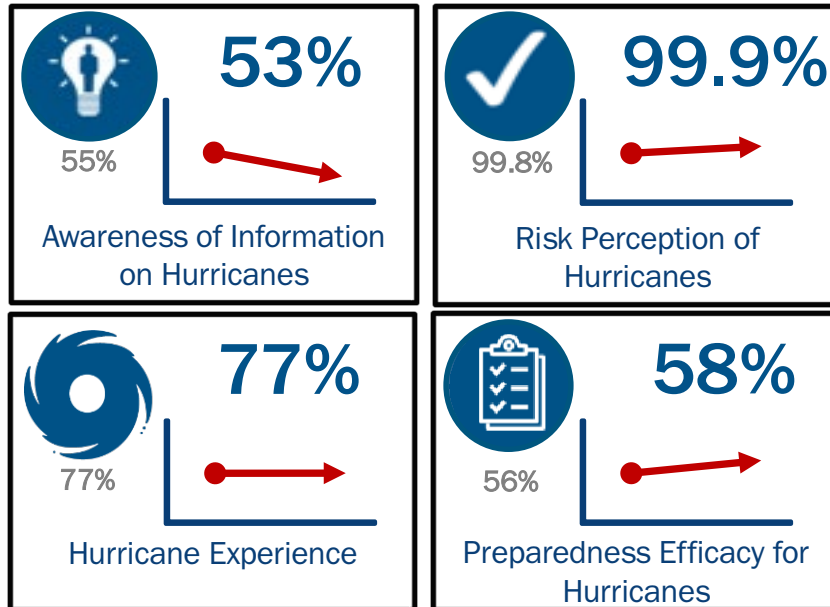


Hurricane Preparedness Profile

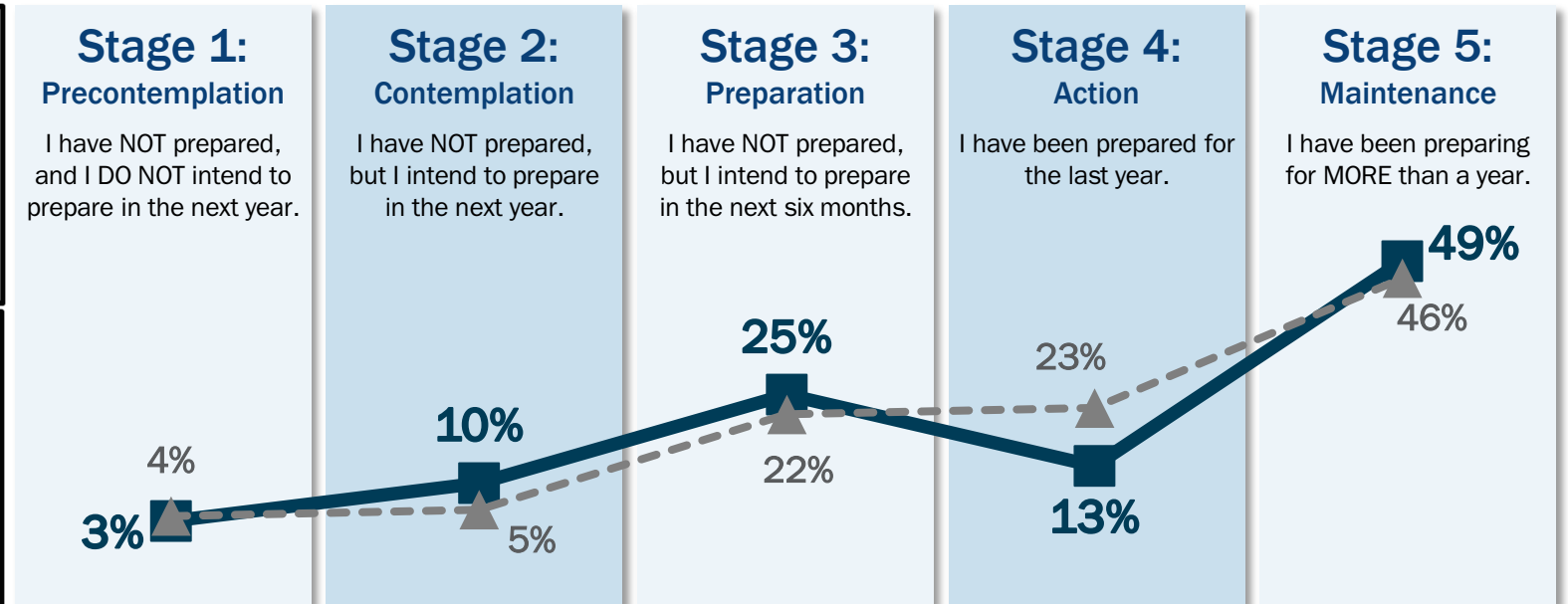
Taking Action to Prepare for a Hurricane



Hurricane Preparedness Influencers



Perceived Preparedness for a Hurricane




Legend: Blue = 2020 NHS; Gray = 2019 NHS

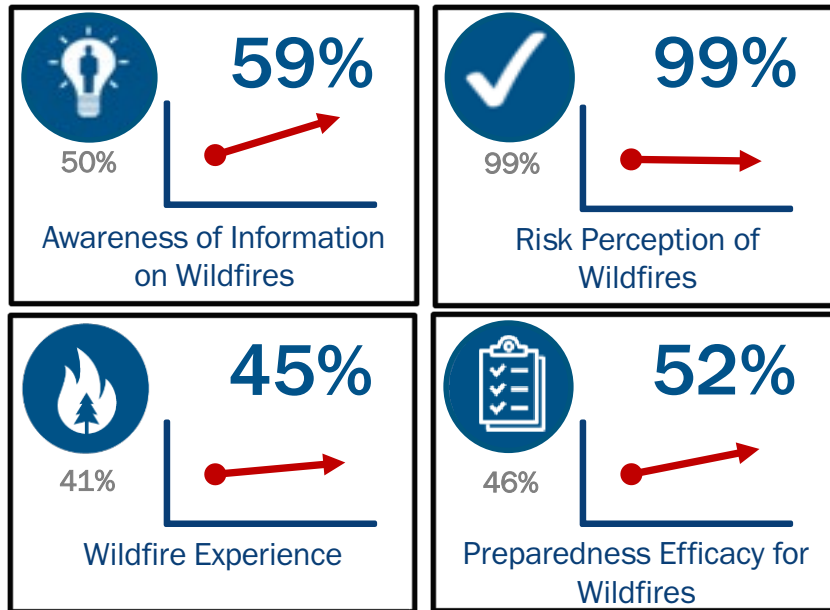


Wildfire Preparedness Profile

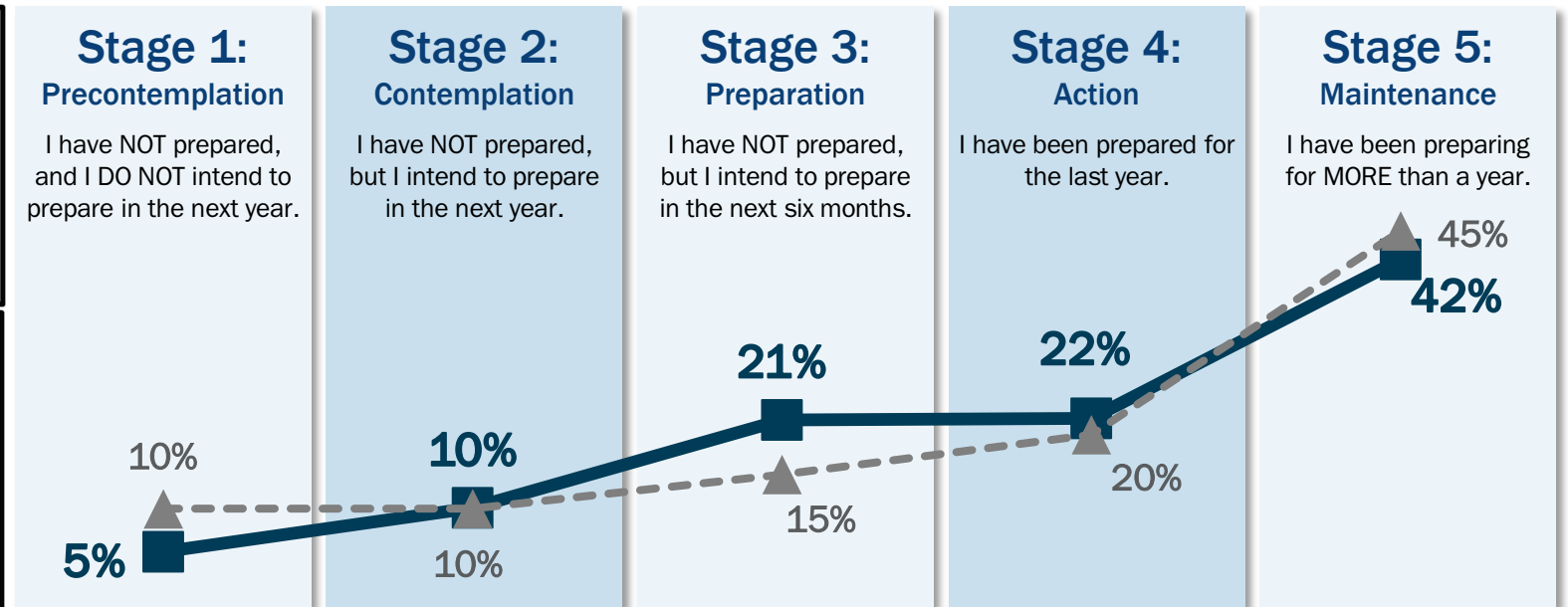
Taking Action to Prepare for a Wildfire



Wildfire Preparedness Influencers



Perceived Preparedness for a Wildfire




Legend: Blue = 2020 NHS; Gray = 2019 NHS

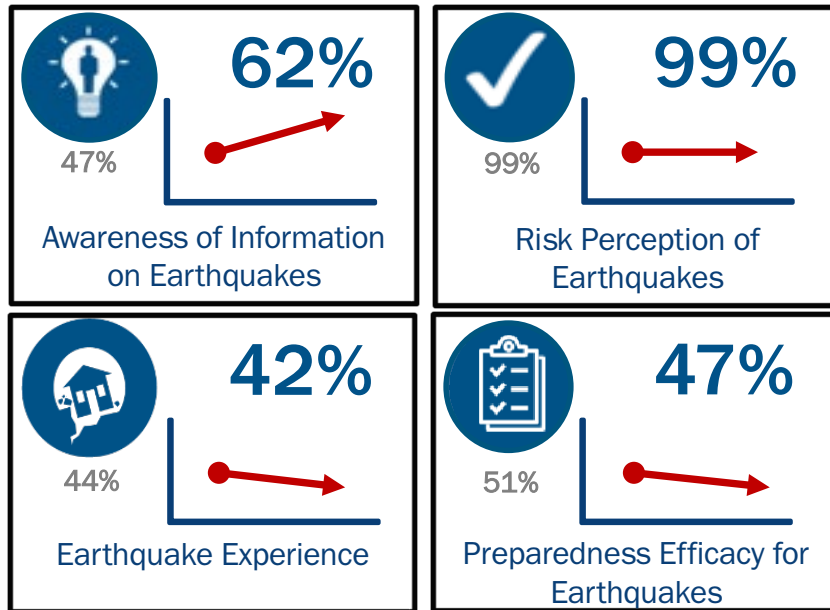


Earthquake Preparedness Profile

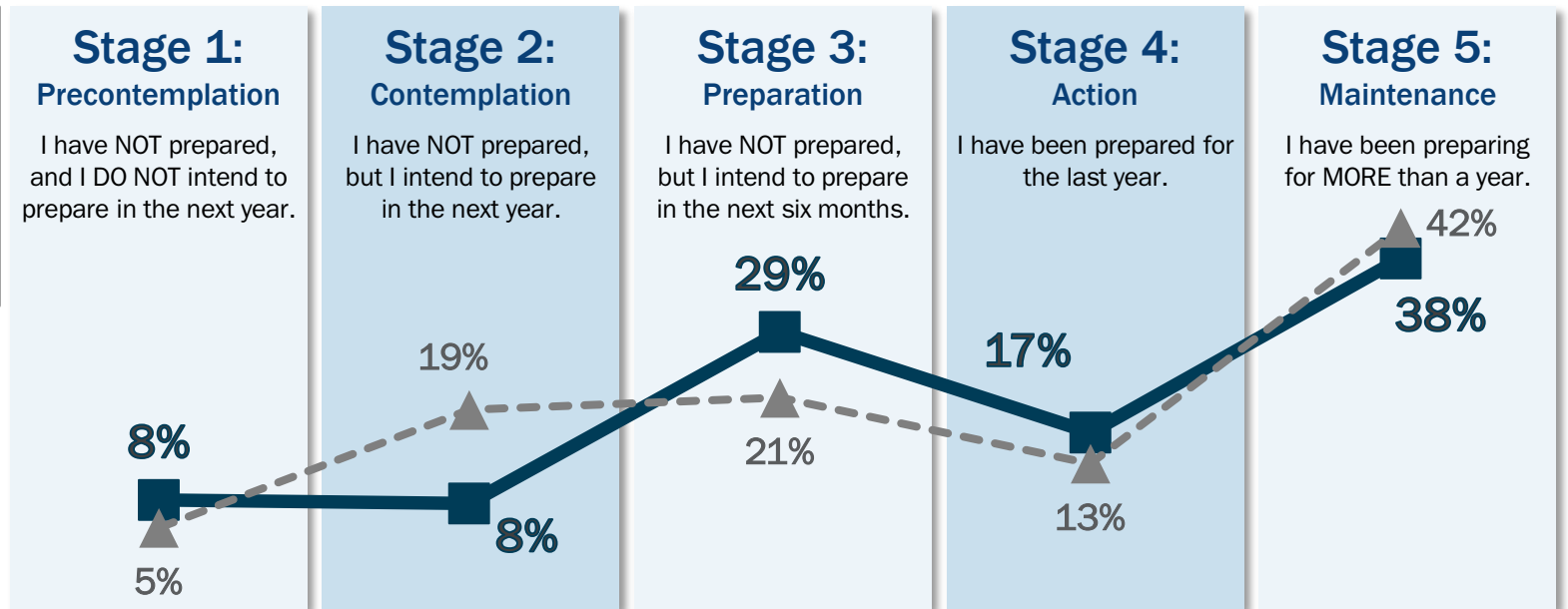
Taking Action to Prepare for an Earthquake



Earthquake Preparedness Influencers



Perceived Preparedness for an Earthquake




Legend: Blue = 2020 NHS; Gray = 2019 NHS

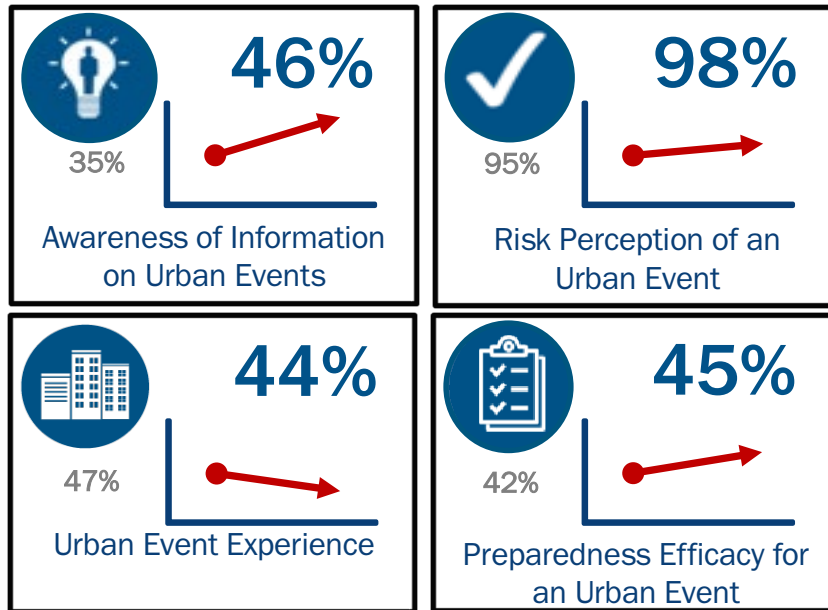


Urban Event* Preparedness Profile

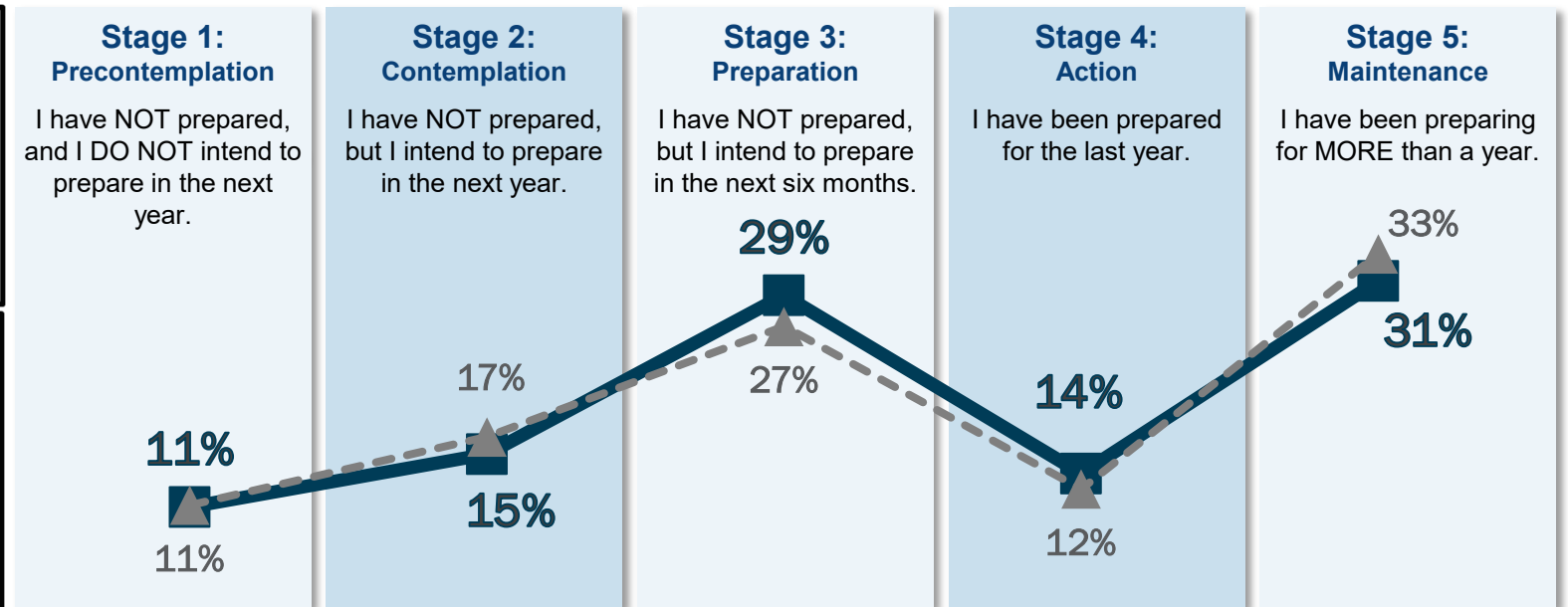
Taking Action to Prepare for an Urban Event



Urban Event Preparedness Influencers



Perceived Preparedness for an Urban Event



Legend: Blue = 2020 NHS; Gray = 2019 NHS

* Urban Event respondents were asked questions focused on a nuclear explosion event.



FEMA

Look for more information about
FEMA's research at
www.ready.gov/preparedness-research

For Questions
Please Contact:
FEMA-Prepare@fema.dhs.gov



FEMA